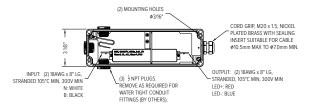
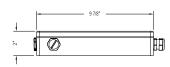


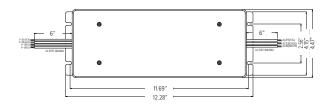
REMOTE POWER SUPPLIES

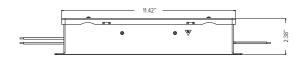
RMTP	MTPS-UNV-96-48-N										
Driver Type	Description	Nominal Input Voltage (VAC)	Number of Channels	P-Out Max (W)	V-Out Max (Vdc)	I-Out Min (A)	I-Out Max (A)	Open Loop Voltage (No Load Vout Max) (Vdc)	Fixture Cable	NPT Plugs	Enclosure
On/ Off	Remote Power Supply, 120-277v, 96 Watts, 48v Output, On/Off	120 to 277	1	96	48	0.1	2.0	51.36	1 Cord Grip	(3) 1/2 NPT Plugs to be removed as required for 1/2 NPT water tight conduit fittings (by others)	Included, IP66 Rated





RMTPS-UNV-200-48-N																
					Constant Current Mode				Constant Voltage Mode							
Driver Type	Description	Nominal Input Voltage (VAC)	Number of Channels	P-Out Max (W)	Current Per Chan- nel (A)	Com- pliance (LED) Voltage (Vdc)	I-Out Max (A)	Adju Rang Chai	ent Pot stable ge (All nnels) A)	Preset Vout (Vdc)	Load (per ch	iannel)	Adjus	ge Pot stable e (Vdc)	Max Output Power (per channel) (W)	Enclosure
					, ,	Min.	Max.	Min.	Max.		Min.	Max.	Min.	Max.	(,	
On/ Off	Remote Power Supply, 120-277v, 200 Watts, 48v Output, On/Off	90-305	2	200	2.1	24	48	0.21	4.38	48	0	2.19	33.6	50.4	100	Integral to Driver; Plug and Play





ACCESSORIES

NOTE: Accessories are ordered and shipped separately from luminaire for field installation. XX* indicates a painted accessory. See below for painted accessory ordering information.

PAINTED ACCESSORIES									
MODEL		FINISH (*-X	X)	OPTION	OPTION				
EKLPS-SNOOT	Snoot	AG	Anthracite Grey	AST	Anti-Saline Treatment				
		BL	Black						
		SG	Griven Silver Grey						
		WH	White						
		CC	Custom RAL Color						

